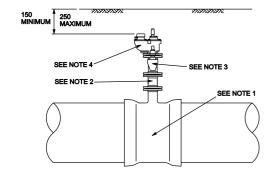


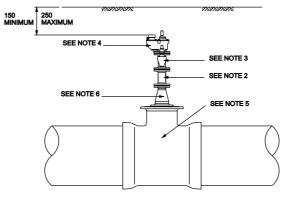
3



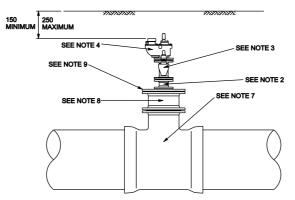
2

1

INLINE -FIRE HYDRANT > DN300 < DN600 CHAMBER DETAILS OMITTED FOR CLARITY SEE NOTE 10



INLINE -FIRE HYDRANT > DN600 CHAMBER DETAILS OMITTED FOR CLARITY SEE NOTE 10

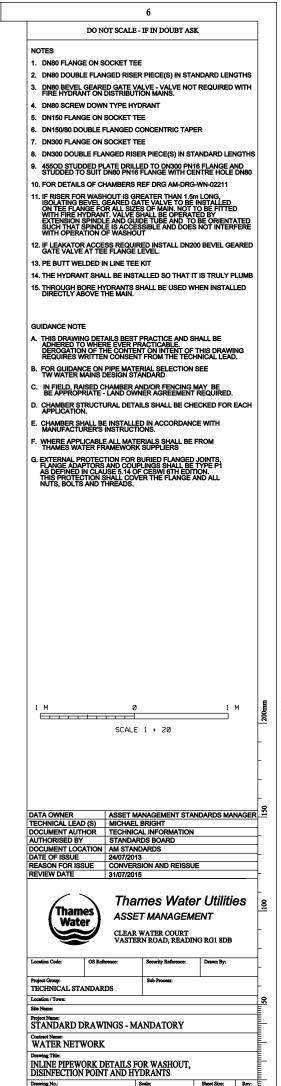


4

INLINE -WASHOUT AT LOW POINT > DN300 CHAMBER DETAILS OMITTED FOR CLARITY SEE NOTE 10

NOTE: CHAMBER DETAILS OMITTED FOR CLARITY SEE DRG No.AM-DRG-WN-02211

5



Drawing No.: AM-DRG-WN-02212 © Thames Water Utilities Ltd 2004

Sheet Size: Rev: A1 1.0

1:20